

Anti-IL-13 Reference Antibody (abrezekimab)

Recombinant Antibody Catalog # APR10619

Specification

Anti-IL-13 Reference Antibody (abrezekimab) - Product Information

Application
Primary Accession
Reactivity
Clonality
Isotype

Calculated MW

FC, Kinetics, Animal Model

P35225 Rat, Human Monoclonal IgG1 145 KDa

Anti-IL-13 Reference Antibody (abrezekimab) - Additional Information

Target/Specificity

IL-13

Endotoxin

< 0.001EU/ µg, determined by LAL method.

Conjugation Unconjugated

Expression system

CHO Cell

Format

Purified monoclonal antibody supplied in PBS, pH6.0, without preservative. This antibody is purified through a protein A column.

Anti-IL-13 Reference Antibody (abrezekimab) - Protein Information

Name IL13

Synonyms NC30

Function

Cytokine that plays important roles in allergic inflammation and immune response to parasite infection (PubMed:8096327, PubMed:8097324). Synergizes with IL2 in regulating interferon-gamma synthesis (PubMed:8096327). Stimulates B-cell proliferation, and activation of eosinophils, basophils, and mast cells (PubMed:7903680, PubMed:8759755). Plays an important role in controlling IL33 activity by modulating the production of transmembrane and soluble forms of interleukin-1 receptor-like 1/IL1RL1 (By similarity). Displays the capacity to



antagonize Th1-driven proinflammatory immune response and downregulates synthesis of many proinflammatory cytokines including IL1, IL6, IL10, IL12 and TNF-alpha through a mechanism that partially involves suppression of NF-kappa-B (By similarity). Also functions on nonhematopoietic cells, including endothelial cells where it induces vascular cell adhesion protein 1/VCAM1, which is important in the recruitment of eosinophils (PubMed:8639787). Exerts its biological effects through its receptors which comprises the IL4R chain and the IL13RA1 chain, to activate JAK1 and TYK2, leading to the activation of STAT6 (PubMed:9013879). Aside from IL13RA1, another receptor IL13RA2 acts as a high affinity decoy for IL13 and mediates internalization and depletion of extracellular IL13 (PubMed:21622864).

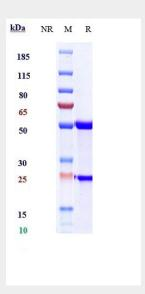
Cellular Location Secreted.

Anti-IL-13 Reference Antibody (abrezekimab) - Protocols

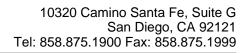
Provided below are standard protocols that you may find useful for product applications.

- Western Blot
- Blocking Peptides
- Dot Blot
- Immunohistochemistry
- Immunofluorescence
- Immunoprecipitation
- Flow Cytomety
- Cell Culture

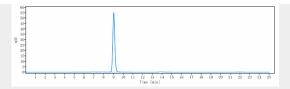
Anti-IL-13 Reference Antibody (abrezekimab) - Images



Anti-IL-13 Reference Antibody (abrezekimab) on SDS-PAGE under reducing (R) condition. The gel was stained with Coomassie Blue. The purity of the protein is greater than 90%







The purity of Anti-IL-13 Reference Antibody (abrezekimab) is more than 95% ,determined by SEC-HPLC.